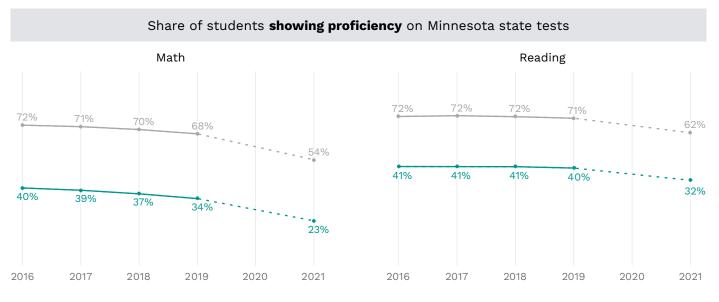


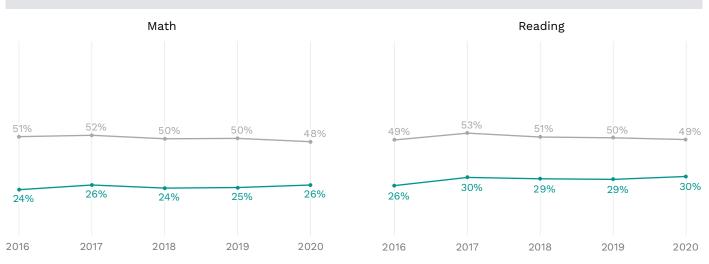
Educational outcomes and Minnesota's economy: Snapshot for students from low-income households

Minnesota's public education system consistently underserves students from low-income households.



Students eligible for free or reduced-price meals

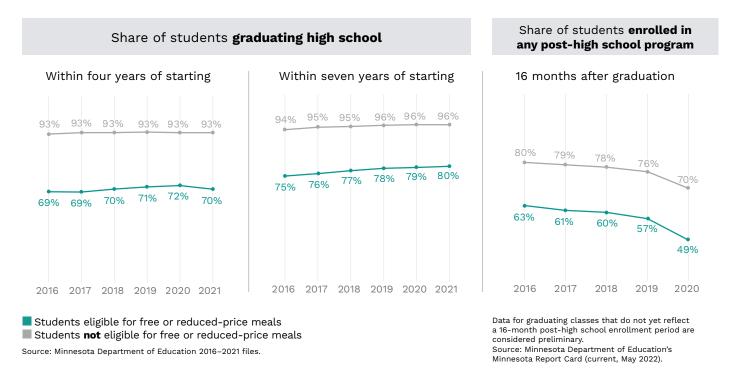
Results include both MCA and MTAS assessments. Due to COVID-19, no 2020 results are available. Source: Federal Reserve Bank of Minneapolis calculations using Minnesota Department of Education 2016–2021 files.



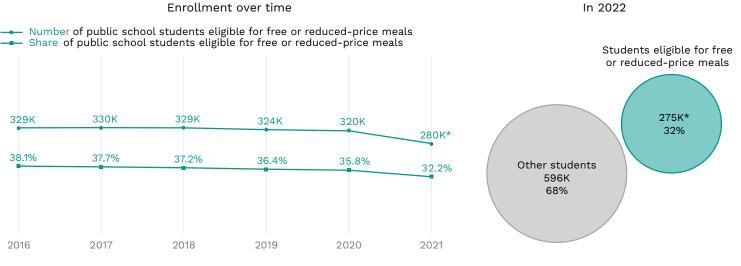
Share of students **showing college readiness** on college entrance exam benchmarks

Students from low-income households Students **not** from low-income households

ACT defines "low-income" as households with annual incomes of \$36,000 or less. Source: ACT Graduating Class Database.



1 in 3 students in Minnesota's public schools is from a low-income household.



*Counts for the 2020-2021 school year may not be directly comparable to other years due to COVID-19 disruptions to schools' annual student enrollment and eligibility-reporting processes.

Source: Federal Reserve Bank of Minneapolis calculations using Minnesota Department of Education 2016-2022 files.

Our current education system limits opportunity for students from low-income households and holds back our workforce and economy.

