Montana Economic Update



Presented at the Minneapolis Federal Reserve REC Conference

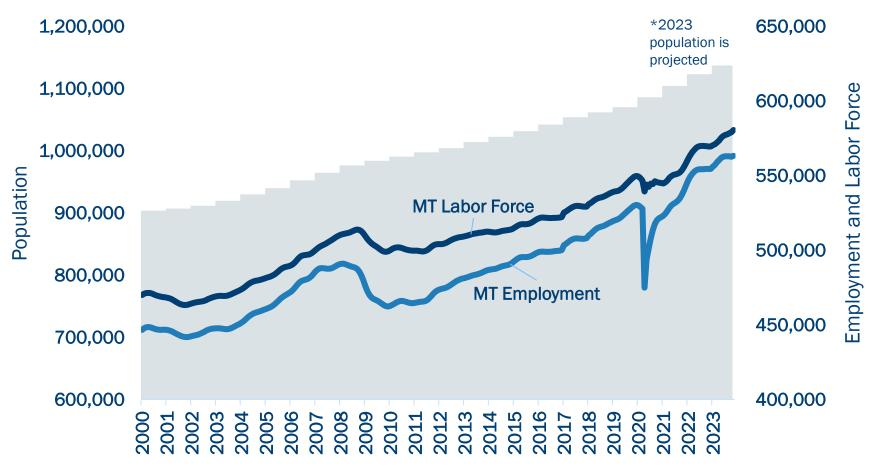
January 12th, 2024



AMY WATSON, State Economist Montana Dept. of Labor & Industry awatson@mt.gov | 406-444-3245

More Workers and People than Ever Before

Employment and Labor Force grows steadily post-pandemic

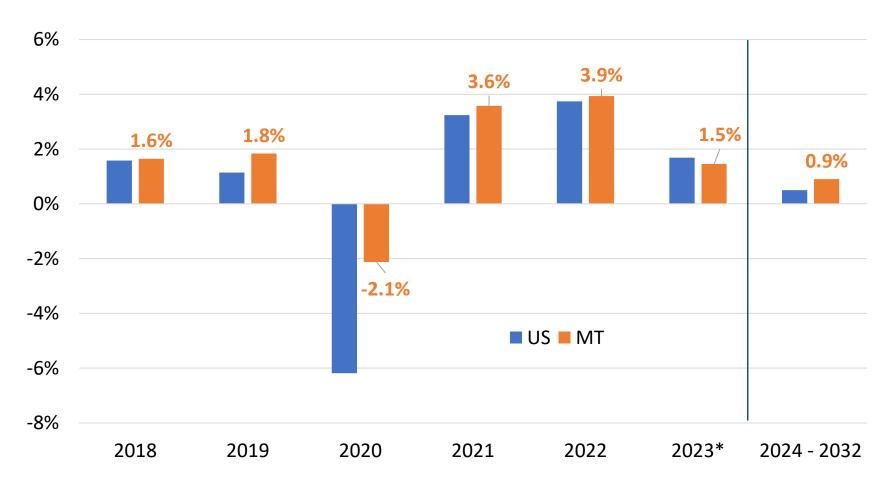






Employment Growth in Montana and US

Job gains moderate in 2023 and projections remain positive.



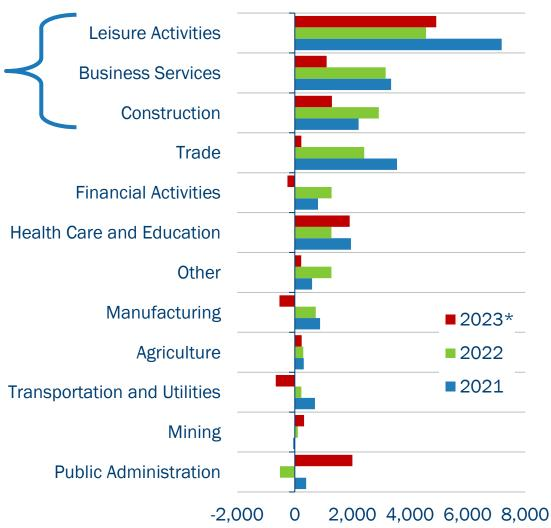


Employment Growth Across Industries

60% of job gains

Construction jobs grew by
8.3% in 2022, ranking
2nd highest among states.

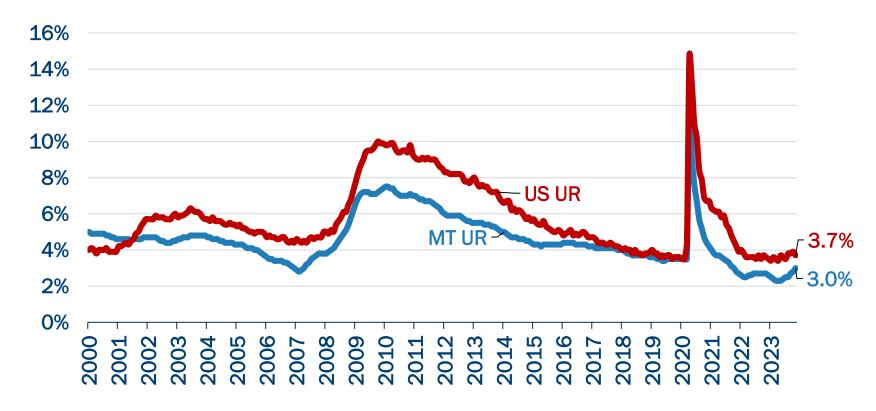
1,000 construction job openings per year through 2032, the most of any industry in the state.





Unemployment Rate Hits Record Low

The less unemployment the better.... right?

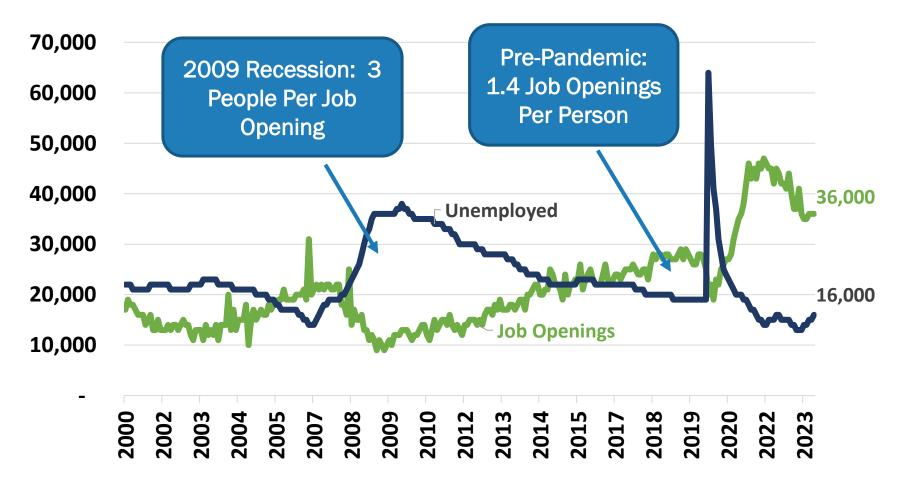


It depends. Very tight labor markets make it difficult for businesses to find the workers they need to continue to grow.



Tight Labor Markets Persist in Montana

Characterized by more job openings than unemployed persons







Reasons for Tight Labor Market

Demand for Workers

 Record-high number of job openings

Supply of Workers

- Aging population driving reduced participation
- Reduced hours from childcare issues

All Montanans fall into three groups based on their work status:

UNEMPLOYED

Unemployed

are actively seeking work.

persons



EMPLOYED

Employed persons are actively working for pay or profit.

Together, the **EMPLOYED** and the **UNEMPLOYED** form the **LABOR FORCE**, which includes all Montanans who are either working or looking for work.



NOT IN THE LABOR FORCE

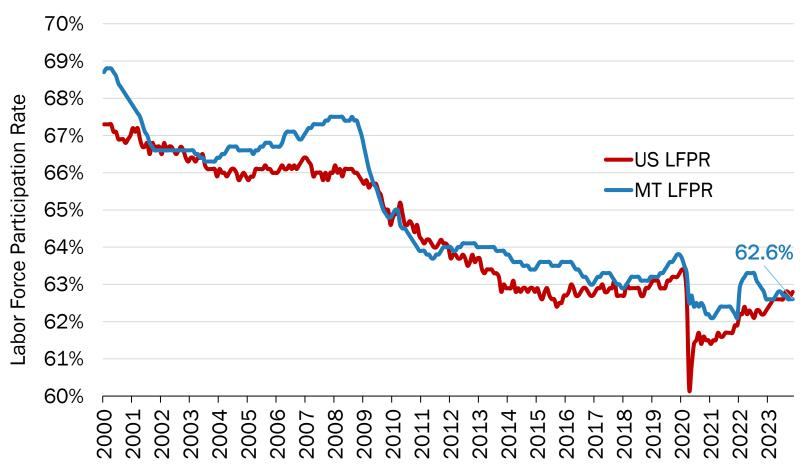
Those not working or seeking work, including:

- retired people
- children
- students
- family caretakers



Labor Force Participation Rate Declines

About 63% of Percent of Population Working or Actively Seeking Work

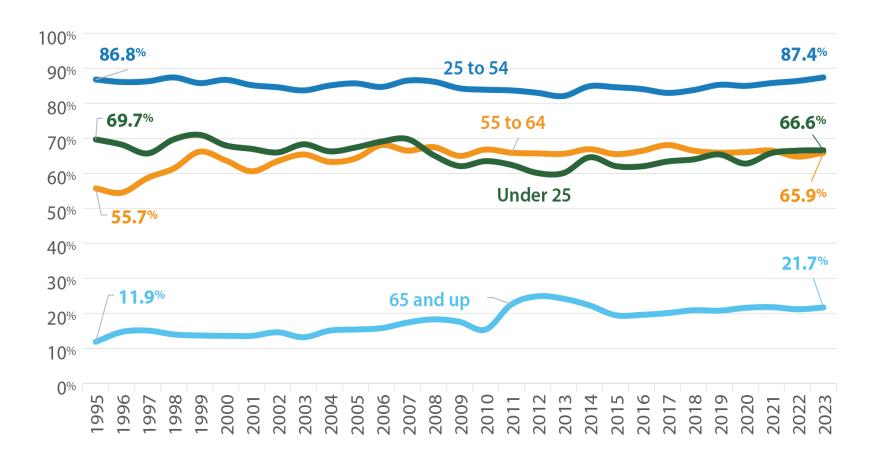


Source: IPUMS Current Population Survey, Jan 2000 to November 2023. Reported as twelvemonth moving average.



Labor Force Participation by Age

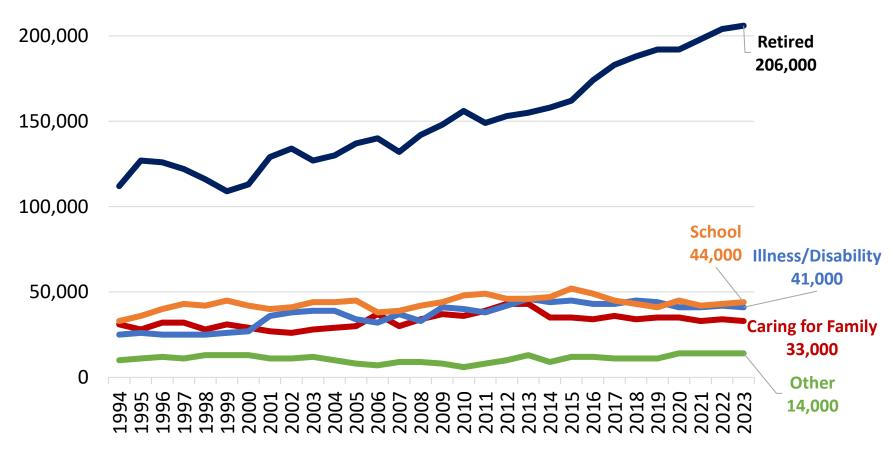
Long-run increases in labor force participation within every age group





Reasons Montanans are not in the Labor Force

Aging Population and Increased Retirements Drive Long-run LFPR Decline

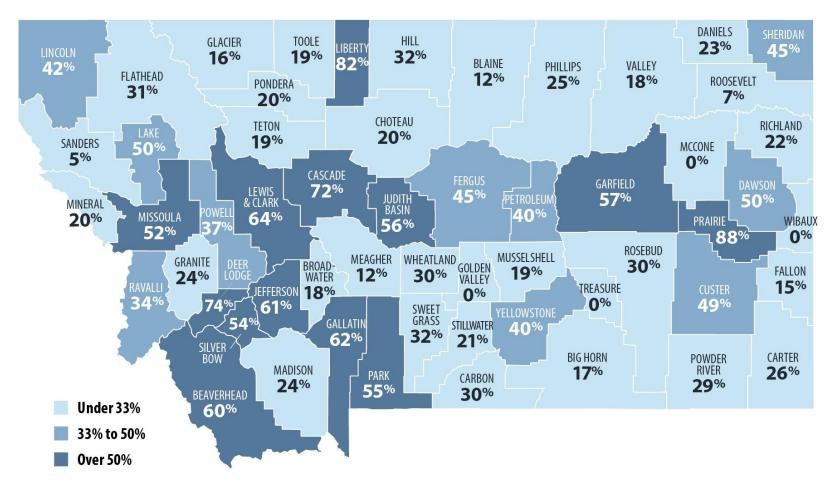


Source: IPUMS Current Population Survey, Jan 1995- November 2023. Twelve-month moving averages, rounded to the nearest thousand.



Childcare Availability Limits Workforce Participation

Licensed capacity meets only 44% of estimated demand in 2023







Solutions for Tight Labor Market

REDUCE WORKER DEMAND

- Labor-saving technological advancements
- Increased productivity

INCREASE WORKER SUPPLY

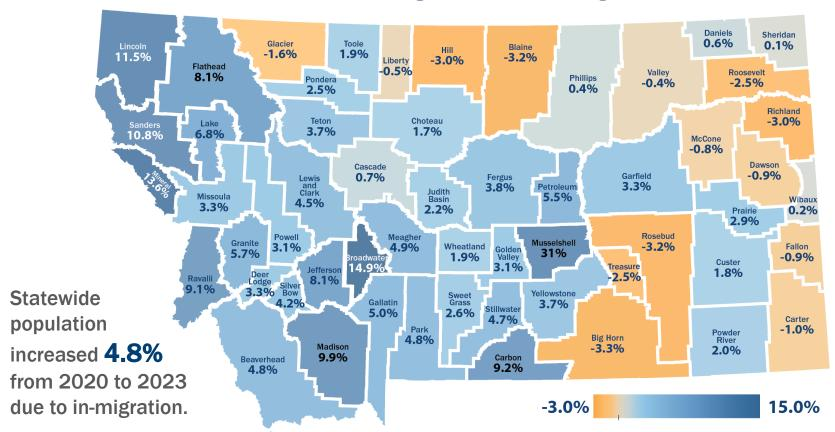
- Increase labor force participation rate
- In-migration





In-Migration Spikes Post-Pandemic

Montana ranks 4th in the nation for highest rate of in-migration since 2020



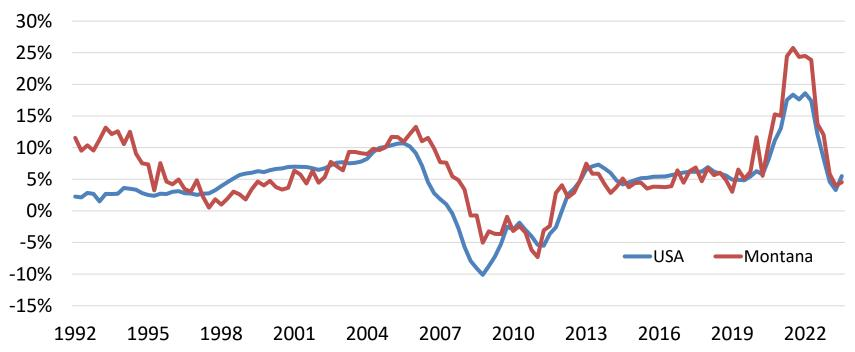
Source: US Census Bureau, Annual Resident Population Estimates, Estimated Components of Resident Population Change, and Rates of the Components of Resident Population Changes for Counties: April 1, 2020 to July 1, 2022. State statistics through July 1, 2023.



Montana Housing Market

Montana ranks 11th among states for fastest home price appreciation since 2020. The typical home value in Montana averaged \$443,000 in the third quarter of 2023, up 56% from the beginning of 2020.

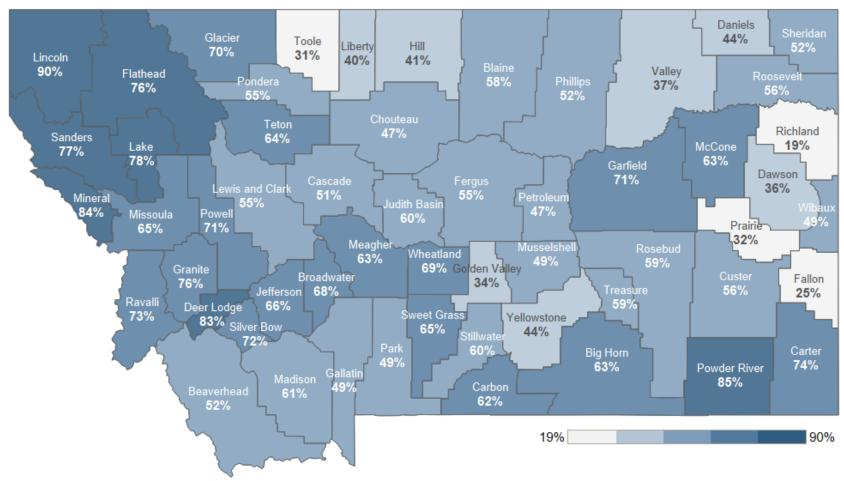
Annual Percent Change in House Prices





Home Price Growth Concentration in West

Percent Change in Typical Home Values (2020Q1 to 2023Q4*)

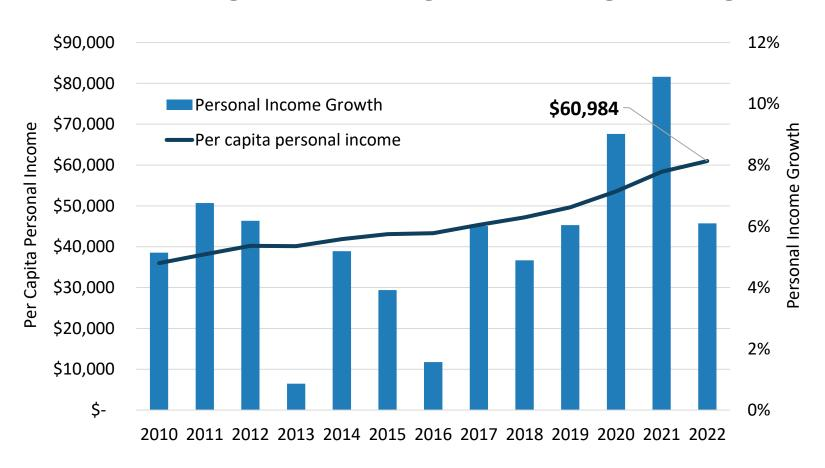






Per Capita Personal Income

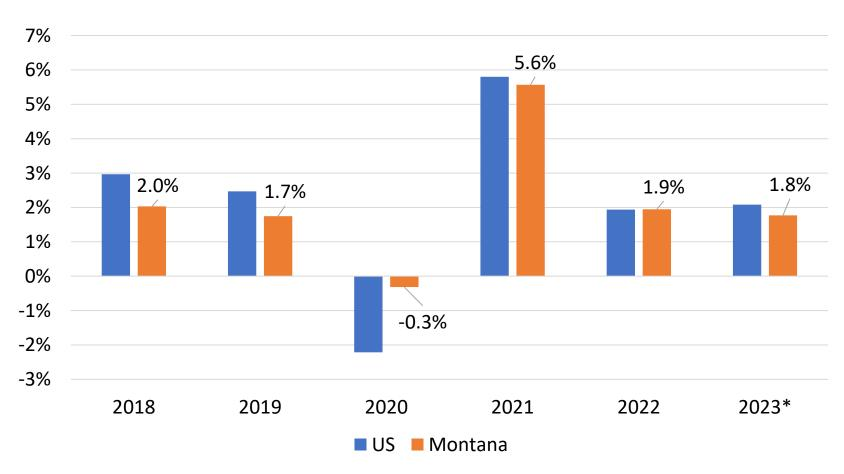
Reaches record-high in 2022 – ranking Montana 29th highest among states.





Steady Economic Growth in Montana

Following an extraordinary growth in 2021, Montana returns to long-run trend.





Looking forward to 2024 and beyond...

Continued Economic Growth supported by

- Strong labor market
- Healthy household balance sheets
- Continued business growth and innovation

Addressing Headwinds to Economic Growth

- Inflation moderating
- Productivity enhancements and continued population growth







2023 Labor Day Report available at Imi.mt.gov/publications

Amy Watson, State Economist, MTDLI awatson@mt.gov